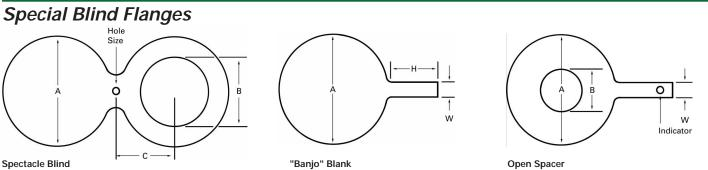
Special Blind Flanges and Vee Grip Flanges



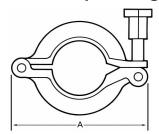
Spectacle Blind

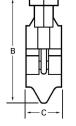
Designed for the intermittent opening and closing of light-wall piping systems.

- Available in thicknesses from 14 Ga. (.075) through $\frac{1}{2}$ " (.500).
- Supplied in all stainless steel and most other corrosion resistant alloys.
- Can be made in non-standard sizes and in reducing sizes.
- Drilled hole patterns per ANSI B16.5, Class 150.

Nominal													
Pipe Size	2	2 ¹ / ₂	3	4	6	8	10	12	14	16	18	20	24
A (OD)	3 ⁷ / ₈	4 ⁵ / ₈	5 ¹ / ₈	6 ⁵ / ₈	8 ¹ / ₂	10 ³ / ₄	13 ¹/ ₈	15 ⁷ / ₈	17 ¹ / ₂	20	21 ³ / ₈	23 ⁵ / ₈	28
B (ID)	Bore r	made to	require	d specif	ications								
W	1	1	1	1	1	1 ¹ / ₂	1 ¹ / ₂	1 ¹ / ₂	1 ¹ / ₂	1 ¹ / ₂	1 ¹ / ₂	1 ¹ / ₂	1 ¹ / ₂
С	2 ³ / ₈	2 ³ / ₄	3	3 3/4	4 ³ / ₄	5 ⁷ / ₈	7 ¹ / ₈	8 ¹ / ₂	9 ³ / ₈	10 ⁵ / ₈	11 ³ / ₈	12 ¹ / ₂	14 ³ / ₄
Hole Size	3/4	3/4	³ / ₄	³ / ₄	7/ ₈	7/8	1	1	1 ¹ / ₈	1 ¹ / ₈	1 ¹ / ₄	1 ¹ / ₄	1 ³ / ₈
Н	3	3	3	3	3 ¹ / ₂	3 ¹ / ₂	3 ¹ / ₂	2 ¹ / ₂	4	4	4	4	4

"Vee Grip" Flanges







Designed for quick assembly and disassembly of piping systems.

Available to fit nominal pipe size and tube size diameters.

Cast of ductile iron and painted with silver bright aluminum. Toggle bolts are made of stainless steel.

■ Flange is supplied with gasket only.

■ 12 Ga. (.105) stainless steel "Vee Grip" face rings or stub ends are ordered and supplied seperately.

Iviade to Fit OD Tub	Je Size Diameters				
Tube OD	3	4	6	8	10
A	5 ¹ / ₄	6 ¹ / ₄	8 ¹ / ₂	10 ¹ / ₂	13
В	7 1/2	9	10 ³ / ₄	13 ⁵ / ₈	16 ¹ / ₄
С	1 ³ / ₄	1 7/8	1 7/8	1 7/8	1 ⁷ / ₈
Weights	4.5	5.0	7.0	9.5	17.0

Made to Fit Nomina	I Pipe Size Diameters					
Nominal						
Pipe Size	3	4	6	8	10	
Pipe OD	3 1/2	4 ¹ / ₂	6 ⁵ / ₈	8 ⁵ / ₈	10 ³ / ₄	
A	5 ¹³ / ₁₆	6 ¹¹ / ₁₆	9 ¹ / ₁₆	11 ¹ / ₁₆	13 ¹³ / ₁₆	
В	8 ¹ / ₁₆	9 ¹ / ₂	11 ¹ / ₂	14 ⁵ / ₁₆	17 ¹ / ₁₆	
С	1 7/8	1 ⁷ / ₈	1 7/8	1 ⁷ / ₈	1 ⁷ / ₈	
Weights	4.8	5.3	7.3	9.8	17.3	

Dimensions are in inches. Weights are in pounds